



# Measuring Tetra Performance with the In-Field Performance Measurement Tool (IFPM)

## Tetra Applications Simon Orbell



### IFPM Overview

- Engineering test tool to capture network & terminal information
- Used to demonstrate/prove performance & Quality of Service
- Scripted control repeatable, accurate
- Tailored reports generated from analysis of logged data

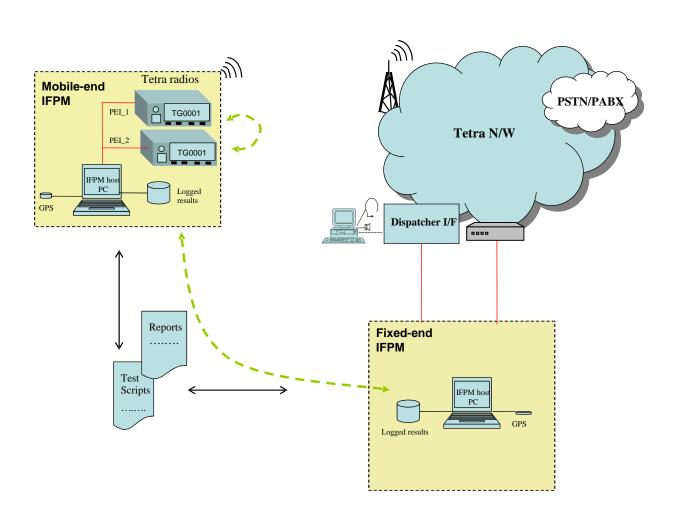


### IFPM Principles

- IFPM tool logs parameters for:
  - Voice services (Group, P2P, Telephony)
  - Data services (Emergency, Status, SDS & Packet data)
     Plus
  - All timing, location, events and actions
- Resultant reports verify performance e.g.
  - Call/service set-up times
  - End-to-end delays
  - Quality, Accuracy and Success



### IFPM Architecture





### **Example Test Scenarios**

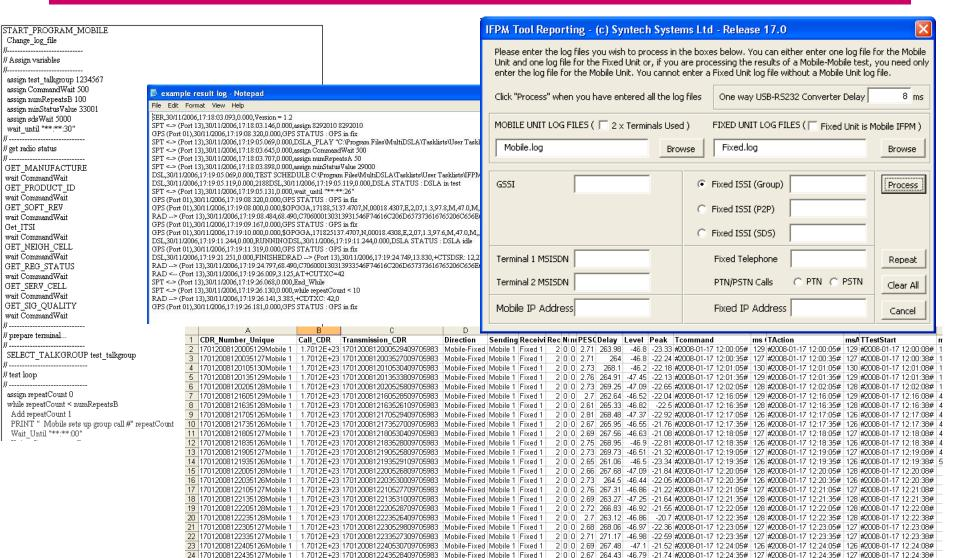
Voice

Data

Scenario	Category	Туре	Description	Time	Calls
ID			•	per call	per location
V1	Voice	Group mobile & fixed	Call setup from mobile end. One 15 second voice sample sent from mobile to fixed end.	60s	100
V2	Voice	Group mobile & fixed	Call setup from fixed end. One 15 second voice sample sent from to fixed to mobile end.	60s	100
V3	Voice	P2P	Call setup from mobile to fixed end.     One 15 second voice sample sent from fixed to mobile end.     Call cleared at mobile end.	60s	100
V4	Voice	P2P	Call setup from fixed to mobile end. One 15 second voice sample sent from to mobile to fixed end. Call cleared at fixed end.	60s	100
V5	Voice	PSTN; MSISDN	Call setup from mobile A to mobile B. One 15 second voice sample sent from to mobile B to mobile A Call cleared at mobile A.	60s	50
V6	Voice	PTN	Call setup from mobile end to PABX extension. One 15 second voice sample sent from mobile end to telephone extension. Call cleared at mobile end.	60s	50
V7	Voice	PTN	Call setup from PABX extension to mobile end.     One 15 second voice sample sent from mobile end to telephone extension.     Call cleared at PABX.	60s	50
D1	Data	SDS type 4	Variable messages (max 127 characters) sent from mobile to fixed end.	5s	400
D2	Data	SDS type 4	Variable messages (max 127 characters) sent from fixed to mobile end.	5s	400
D3	Data	SDS type 4 failed delivery	Variable messages (max 127 characters) sent from fixed to mobile end while mobile end is powered down.	5s	100
D4	Data	Status	Variable messages sent from mobile to fixed end.	5s	400
D5	Data	Packet data	IP data message of < 4096bits in length sent from mobile to fixed end	20s	100
D6	Data	Packet data	IP data message of < 4096bits in length sent from fixed to mobile end.	20s	100



### Scripts Logs & Records

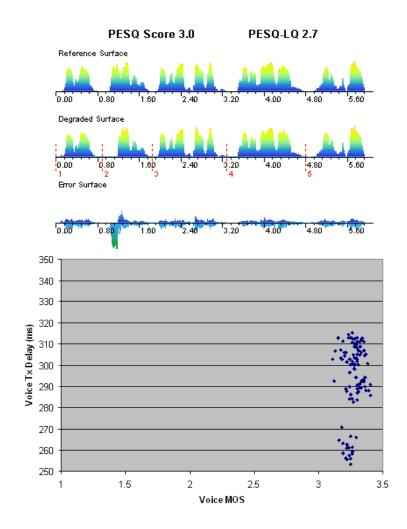




### Performance Reporting (1)

#### Voice quality & transmission delay

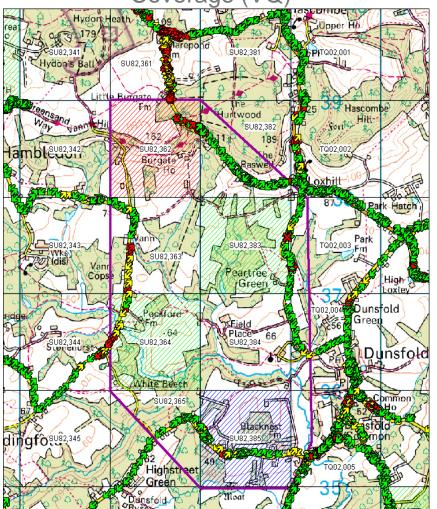
Voice Call Transmission Delay (PESQ > 2.5)				
Location/Route		Date:		
Test ID	Call Category & Type	Limits (mS)	Target Percentage	Measured Percentage
V1, V4	Voice (group or P2P) call from mobile end	350	50	
	Same Zone. Number of calls attempted -	410	95	
	Voice (group or P2P) call from mobile end	615	50	
	Different Zone. Number of calls attempted -	70.5	95	
V2, V3	Voice (group or P2P) call from fixed end	295	50	
	Same Zone. Number of calls attempted -	330	95	
V5	PSTN call from mobile end	310	50	
	Same Zone. Number of calls attempted -	345	95	
	PSTN call from mobile end	1,500	95	
	Different Zone. Number of calls attempted -			
V6, V7	PTN call from mobile or PTN end	350	50	
	Same Zone. Number of calls attempted -	410	95	
_	PTN call from mobile or PTN end	1,500	95	
_	Different Zone. Number of calls attempted -			



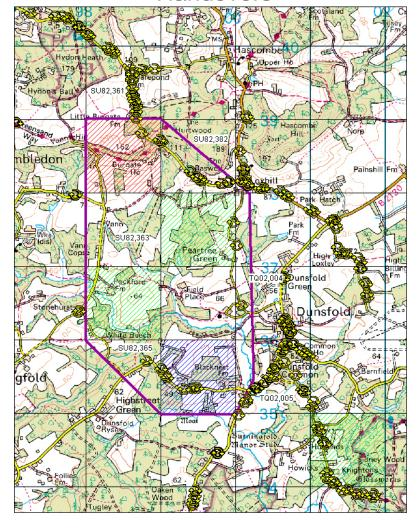


### Performance Reporting (2)

Coverage (VQ)



#### Handovers





### Performance Reporting (3)

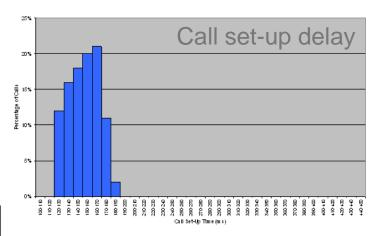
Voice Call Set Up Delay				
Location/Route	Fire control	Date:	01/01/07	
Test ID	Call Category & Type	Limits (mS)	Target Percentage	Measured Percentage
vı	Voice group call from mobile end.	350	48	
	Number of calls attempted - 100	600	93	
		3,000	96.6	
V2	Voice group call from fixed end.	350	48	
	Number of calls attempted - 100	600	93	
		3,000	96.6	
V3	Point to point call from mobile end.	1,000	93	
	Number of calls attempted - 100	3000	96.6	
V4	B 1 1 1 1 1 1 1 1 1 1 1 1 1 1 1 1 1 1 1	4 000		

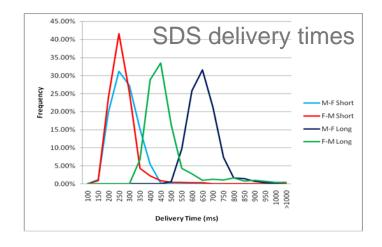
V5

V6

V7

Data transmission Delay (Success Rate)				
Location/Route		Date:		
Test ID	Call Category & Type	Limits (mS)	Target Percentage	Measured Percentage
D1	SDS Type 4 - mobile to fixed end	1,000	50	
	Number of calls attempted -	5,000	97.7	
D2	SDS Type 4 - fixed to mobile end	1,000	50	
	Number of calls attempted -	5,000	97.7	
D3	SDS Type 4 - fixed to "off" mobile, failure report	NA	NA	NA
	Number of calls attempted -	NA	NA	NA
D4	Status - mobile to fixed end	1,600	50	
	Number of calls attempted -	4,000	90	
D5	IP data - mobile to fixed end	2,000	50	
	Number of calls attempted -	10,000	95	
D6	IP data - fixed to mobile end	2,000	50	
	Number of calls attempted -	10,000	95	







### IFPM Applications

- Coverage: Drive/Walk testing
- Verifying network performance
- Load traffic generation
- Terminal comparison
- Scenario testing, Fault investigation
- Used at Network Operator reference systems



### IFPM key features

- Calibrated voice quality ITU 862.1 (PESQ)
- Accurate timing (ms)
- Supports all Tetra services
- Fixed or mobile units for true end-end testing
- Supports different terminal equipment
- Multiple uses
  - verifying SLA (e.g coverage, performance, QoS)
  - Investigating faults or issues
  - Traffic/load generator
- Field-proven over several years



### Thank You

www.syntechsystems.com